10 WINTHROP SQUARE

INTHROP SQUARE

UP TO +/- 6,170 SQFT OF HIGHLY VISIBLE RETAIL/CAFE SPACE FOR LEASE

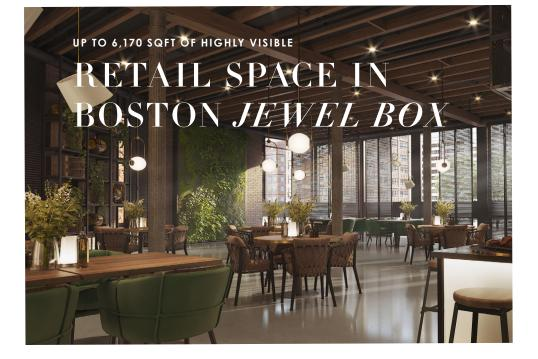
ACROSS FROM WINTHROP CENTER & STEPS FROM DOWNTOWN CROSSING





10WINTHROPSQUARE.COM





THE BUILDING

10 Winthrop Square, a quintessential Boston office building, is offering two retail/cafe opportunities, located on the first floor and lower level.

The building features a highly visible storefront facing Winthrop Park, with 10ft windows, ceiling heights of up to 15ft, and an exclusive retail entrance through a new glass addition.

LOCATION

Located between Downtown Crossing & Post Office Square, this retail opportunity is directly across from the 1.8 million SQFT Winthrop Center. The development features over 812K SQFT of office space, 315+ luxury residences, and a grand hall called The Conntector, featuring 20,000 SQFT of public space for dining and entertainment. Its structural glass entry opens up to Winthrop Park, directly facing 10 Winthrop Square, adding to the foot traffic of 250,000 daily pedestrians in Downtown Boston.





AREA ATTRACTIONS

Over 160,000 employees, 8,000 residents, and 13,000 students are located in Downtown Boston.

- 450 ft Downtown Crossing Estimated 20,000 – 30,000 daily visitors
- 0.1 mi Post Office Square
- 0.2 mi Freedom Trail Estimated 4 million annual visitors
- 0.3 mi Boston Common Estimated 20,000 - 30,000 daily visitors
- 0.4 mi Faneuil Hall Estimated 15 million annual visitors
- 0.6 mi New England Aquarium Estimated 1.3 million annual visitors

COLOR KEY



NEIGHBORING TENANTS



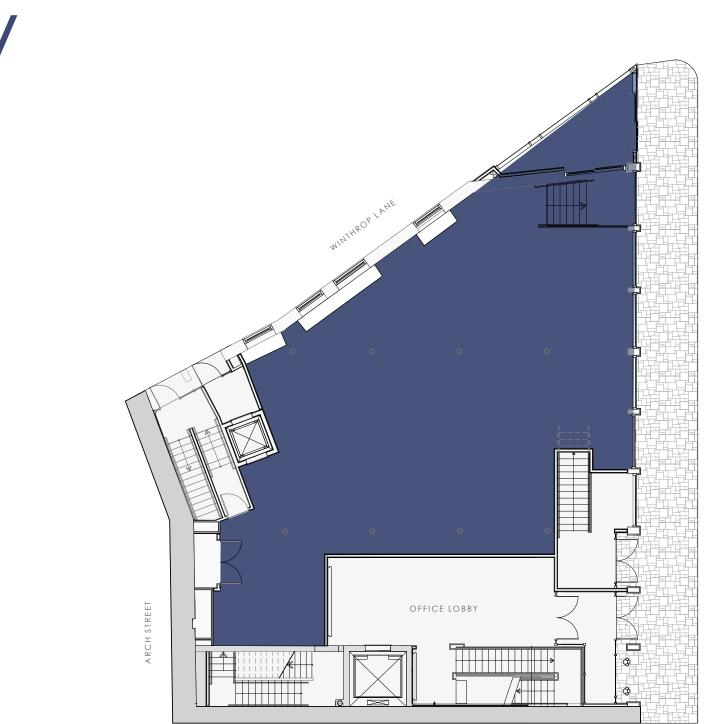










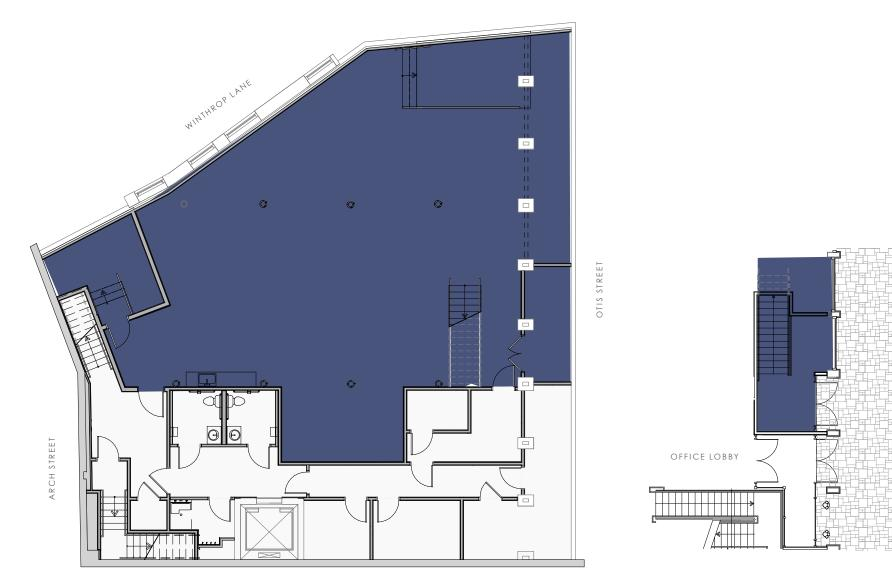


OTIS STREET

RETAIL A

2,826 SF First Floor \mathbb{W}



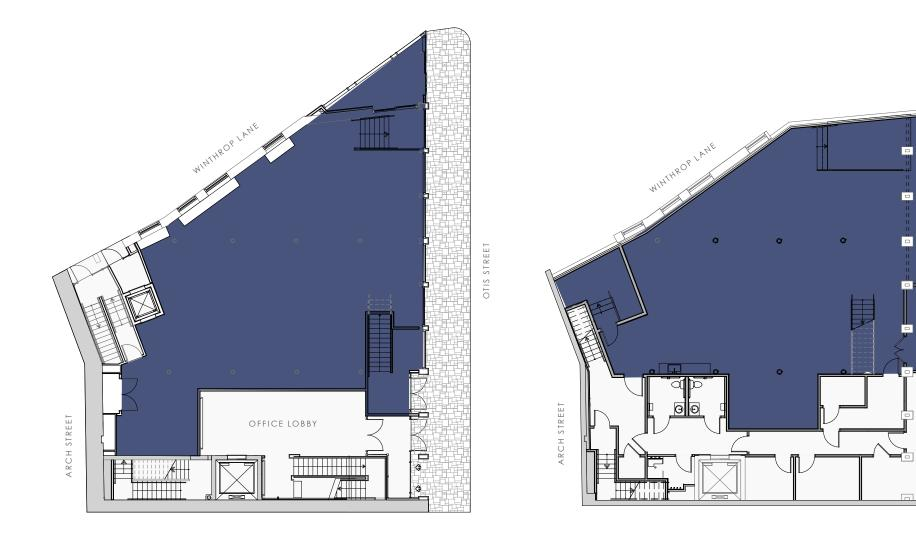


LOWER LEVEL

STREET LEVEL ENTRANCE

OTIS STREET





OTIS STREET

FIRST FLOOR

LOWER LEVEL



Artistic renderings depict potential design.



FOR LEASING INFORMATION

Whitney Gallivan

617.850.9612 wgallivan@bradvisors.com Joe Wagner 617.850.9675 jwagner@bradvisors.com